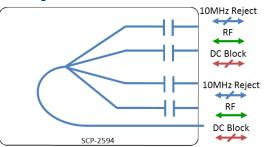


RF Components

Scorpion 4-Way Passive Splitter/Combiner

L-Band 850 - 2150 MHz



Model Number: SCP-2594

- All ports 10 MHz & DC blocked.
- All ports located on rear of unit.
- Can be standalone or mounting in our Scorpion 1U Chassis. Model SCP-1U-11.

Available with RF connector options:

- 50 Ω SMA
- 50 Ω N-type
- 50 Ω BNC
- 75Ω BNC
- 75 Ω F-type



| RF Parameters | | | | | | | | |
|--------------------------|------|----------------|------------|---------|---------|------------|--|--|
| SCP-2594-XXXX | | S5S5 | N5N5 | B5B5 | B7B7 | F7F7 | | |
| Frequency Range | | 850 - 2150 MHz | | | | | | |
| RF Connectors | | 50Ω SMA | 50Ω N-Type | 50Ω BNC | 75Ω BNC | 75Ω F-Type | | |
| Mean Insertion Loss (dB) | | 1.5 | 1.5 | 1.8 | 2.0 | 2.0 | | |
| Flatness ± (dB) | | ± 1.2 | ±1.2 | ± 1.4 | ±1.7 | ±1.7 | | |
| Input Return Loss (dB) | Тур. | 15 | 15 | 14 | 12 | 12 | | |
| | Min | 10 | 10 | 10 | 8 | 8 | | |
| Output Return Loss (dB) | Тур. | 20 | 20 | 18 | 12 | 12 | | |
| | Min | 15 | 15 | 12 | 8 | 8 | | |
| Isolation (dB) | Тур. | 20 | 20 | 20 | 20 | 20 | | |
| Amplitude Balance (dB) | | ≤ 0.5 | ≤ 0.5 | ≤ 0.5 | ≤ 1.0 | ≤ 1.0 | | |
| Phase Balance (Φ) | | ≤ 5° | ≤ 5° | ≤ 5° | ≤ 10° | ≤ 10° | | |

The given Insertion Loss specified is the loss above the theoretical limit for a lossless divider 10MHz Rejection is 20dB*
*To ports which are applicable

Broadcast



Marine Oil & Gas



SNG & VSAT



Satellite Teleport



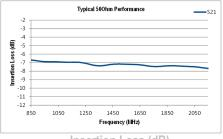
www.etlsystems.com

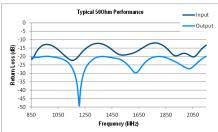


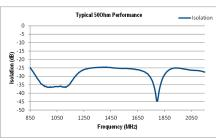
Model Number: **SCP-2594**

Scorpion 4-Way Passive Splitter/Combiner

RF Components



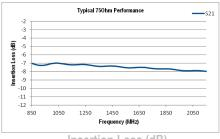


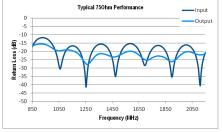


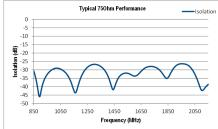
Insertion Loss (dB)

Return Loss (dB)

Isolation (dB)







Insertion Loss (dB)

Return Loss (dB)

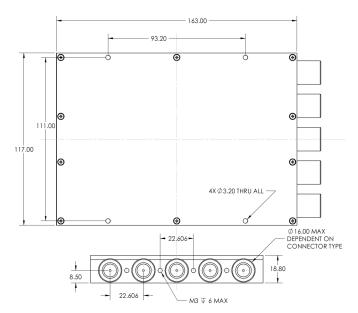
Isolation (dB)

| Environmental | | | | | |
|-----------------------|-----|--------------------|--|--|--|
| Operating Temperature | | 0°C to +45°C | | | |
| Storage Temperature | | -20°C to +75°C | | | |
| Location | | Indoor use Only | | | |
| Humidity | Max | 85% non-condensing | | | |
| Altitude | Max | 10,000 feet | | | |

| Max Operating Parameters | | | | | |
|--------------------------|--|--|--|--|--|
| Input RF Power | +34 dBm (2.5W) As Splitter +27 dBm (0.5W) As Combiner | | | | |
| DC Voltage | 35V on any RF port | | | | |
| DC Current Max | 1A Max total current | | | | |
| DC Consumption | N/A | | | | |

Operation beyond these limits may cause instantaneous and permanent damage.

Physical Dimensions (mm)



Note: The specification is subject to regular reviews and will be updated from time to time as part of our continuing product development and improved specification accuracy.

ETL SYSTEMS LIMITED Coldwell Radio Station Madley Hereford England HR2 9NE

TELEPHONE +44 (0)1981 259020

EMAIL info@etlsystems.com

FACSIMILE +44 (0)1981 259021

WEB www.etlsystems.com





